



# VISITOR SURVEY 2023

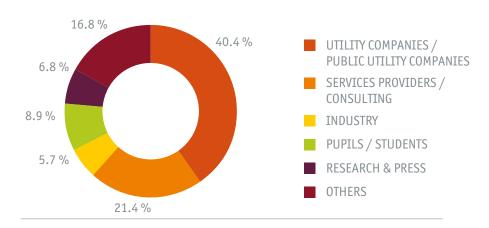
E-WORLD ENERGY & WATER 2024



### INTERNATIONAL CHARACTER

- About 26.8 % of visitors at E-world energy & water 2023 came from abroad.
- Great Britain and Northern Ireland formed the strongest foreign visitor group with 20.4 % of all visitors from abroad. Other strong visitor nations: Netherlands, Denmark, Belgium, as well as Switzerland, Italy and France.
- 86.8 % of the visitors were satisfied with the degree of internationality of the trade fair.

# VISITOR STRUCTURE



### **BRANCH OF INDUSTRY**

- The proportion of trade visitors at E-world energy & water 2023 was 99.1 % this year, even higher than in previous years.
- 70.8 % of those surveyed are involved in purchasing and procurement decisions specifically related to the range of products and services offered at the fair.

#### VISITOR OBJECTIVES

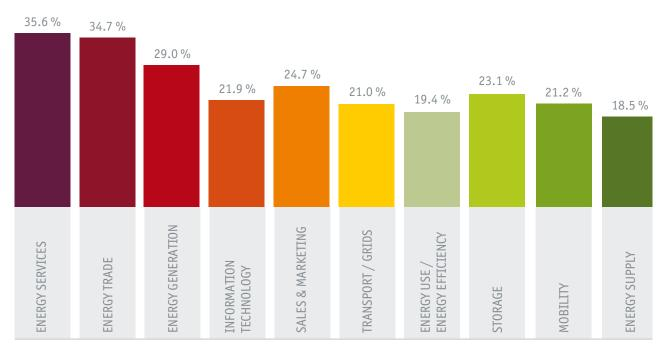
- High up in the ranking of visitor objectives was the cultivation and initiation of business contacts,
- which is once again an indication that visitors see their customers and suppliers in particular represented at the fair.
- 67.7 % wanted to keep appointments made before E-world.
- The exchange of experience and information continues to play an important role. 28.6 % visit the trade fair to find out about industry trends and innovations.
- All in all, the visitors were again very satisfied with the achievement of the goals they had set themselves (97 %).

# **VISITOR SURVEY 2023**

E-WORLD ENERGY & WATER 2024



# INTEREST IN OFFERS

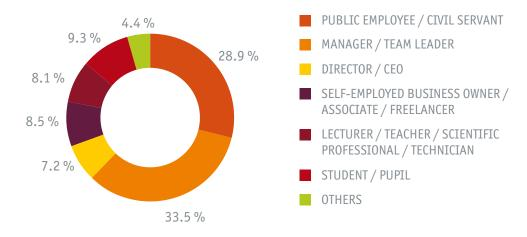


RANGE OF TOPICS

(multiple answers possible

- 89.0 % of E-world's visitors considered the range of products and services on offer at the fair to be satisfactory, and around 88.6 % of the visitors were satisfied with the range of new products.
- 60.0 % of the visitors consider the topic area of renewable energies to be particularly important.
- In addition to electricity with 58.8 %, the topics of digitalization (43.6 %) and gas (29.8 %) are significant for the trade visitors of E-world energy & water.

# CAREER BACKGROUND



# VISITOR SURVEY 2023

E-WORLD ENERGY & WATER 2024



### PROGRAM AND SIDE EVENTS

- The combination of trade fair and lecture program at E-world energy & water 2023 was well received by 94.4 % of the visitors.
- A total of 90.6 % of the visitors were satisfied with the broad, varied conference program of E-world energy & water.
- The open expert forums in the exhibition halls met with broad approval, especially the New Energy Systems Forum was found to be good or very good by over 59.0 % of visitors.

### SIGNIFICANCE OF E-WORLD

- 80.4 % of the visitors clearly see E-world as a meeting place for the industry and about 71.8 % found innovations and trends here.
- 90.6 % stated that their visit to E-world was important or very important compared to other trade fairs.
- Almost 75.5 % made a clear recommendation to colleagues or business partners to visit the trade fair.

## TRADE FAIR RESULTS

- 94.3 % were overall satisfied with their visit to E-world energy & water 2023. Just like the previous year, this value is constantly at a high level.
- 95.1 % of the visitors are planning to attend E-world energy & water in Essen again next year.

### KEY FIGURES FOR THE TRADE FAIR

OVER
20.000
TRADE VISITORS

820 EXHIBITORS